

Total War Three Kingdoms Trainer Super Fast Cheats


cheat happens


UNLOCK FULL VERSION
NEW VERSION AVAILABLE

Total War Warhammer 2, Version: V1.0.0 Build 4426.1184405 Promo

Trainer
Instructions
Activate Manually
Debug Log
Settings
Troubleshooting
Get Help
Controller
VR Mode
Mobile Device
CheatsDB
Report Game Update

Description	Keyboard Hotkey	Controller Hotkey	Modifying Value	Activate
Mega Favour	Numpad 1	A Button	9999999	▶
Mega Movement	Numpad 2	B Button	10000	▶
1 Turn Buildings	Numpad 3	X Button	X	▶
1 Turn Units	Numpad 4	Y Button	X	▶
1 Turn Technology	Numpad 5	Pad Up	X	▶
Super Lords/Heroes	Numpad 6	Pad Down	X	▶
Weak Unit	Numpad 7	Pad Left	X	▶
Spell Points	Numpad 8	Pad Right	99	▶
Level	Numpad 9	Bumper Left	99	▶
Unlimited Winds of Magic	Numpad 0	Bumper Right	X	▶
Fast Spell Cooldown	Numpad *	L Stick Up	X	▶
Population Surplus: Chaos	Numpad +	L Stick Down	99	▶
Unlimited Ammo	Numpad -	L Stick Left	X	▶
Stable Public Order	Numpad +	L Stick Right	X	▶
God Mode	Numpad .	L Trigger	X	▶
No Attention	F2	R Trigger	X	▶
Population Surplus: Cities	F3	R Stick Up	99	▶
Reset Units	F4	R Stick Down	X	▶
Force Max Armour	F5	R Stick Left	X	▶


DOWNLOAD: <https://byltly.com/2iof2q>





File was found and ready to download!
UPDATED 14 HOURS AGO

Fastest Source: [usenet.nl](#)


Click the **download button** and select one of the found **cloud sources**.

6.4  2865 VIEWS


[Download](#) 

 SECURE SCANNED


You need to [log in](#) before you can post comments.



Navigation



Registration



FAQ

3 Ways to Add This Mod 1) Upload the 3ktr_HackedMods.zip file directly to your MODS folder, this will bypass the Steam requirements. 2) If you have a Trainer (for example the official Total War: THREE KINGDOMS trainer) you can use the 3ktr_HackedMods.zip to replace it with the 3ktr_HackedMods.zip folder instead. 3) The 3ktr_Steam_Binaries.zip is included in this package. You can get the 3ktr_Steam_Binaries.zip by first downloading the 3ktr_Steam_Binaries.zip from the image and then opening the 3ktr_Steam_Binaries.zip to extract it. You will then need to upload the 3ktr_Steam_Binaries.zip file directly to your MODS folder. Made by treeware Made by Amaraan (maraan.com) Made by Masterseas (3ktr.me) How to install the Mod

1) Before installing the Mod, you need to download the 3ktr_Steam_Binaries.zip from the image above and upload the 3ktr_Steam_Binaries.zip file directly to your MODS folder. 2) In case you have a Trainer (for example the official Total War: THREE KINGDOMS trainer) you can replace the official trainer with this trainer. 3) In case you have a MODS folder in your MODS folder, you can replace the official MODS folder with this. 4) If you have a Trainer (for example the official Total War: THREE KINGDOMS trainer) and a MODS folder, you can replace the MODS folder with this and then use the trainer. 5) If you have the MODS folder in the MODS folder, you can replace the MODS folder with this and then use the trainer. 6) In case you have the MODS folder in the MODS folder, you can replace the MODS folder with this and then use the trainer. How to use the Trainer 1) In case you have the MODS folder in your MODS folder, you can replace the MODS folder with this and then use the trainer. 3) In case you have a 82157476af

Related links:

[minikbarflybarlesssoftwaredownload](#)
[anestesiologia de morgan pdf gratis](#)
[Diablo 3 Collectors edition License Key](#)